

# **JR Series**

2,000 - 5,000 LUMEN MULTI-FUNCTIONAL & **COMPACT LED LUMINAIRE** 





marine, & hazardous locations

Input voltage options: 120-277 VAC or 347 VAC\* Ingress protection: IP66 / IP67 / IP68\* **Ambient temperature range:** -40°C to +60°C

Fixture dimensions: 8.0" x 7.0" x 4.4"

Certified for general & marine location use under:

- Class II, Division 1 & Division 2, Groups FG, T3
- Class 1, Zone 2, Group IIC
- IEC 60529, C22.2

#### Warranty

• Five (5) year limited warranty

#### **Features**

- Compact and multi-functional luminaire for challenging applications
- Marine grade copper-free aluminum housing with multilayer powder coated finish
- Approved for through-wiring of multiple luminaires on a single circuit
- Provided with standard glass or special order polycarbonate lens
- Available in two lumen output models with several beam profiles
- 3x 3/4" NPT entries
- 0-10V dimmable

JR is a versatile, compact LED luminaire designed for industrial applications. It features lightweight, low-profile aluminum housing for easy installation and a high-efficiency optical design for improved illumination.



1-877-636-2589 1-877-NEMALUX

info@nemalux.com www.nemalux.com





# **JR Series**

**Product Features** 

### **Thermal Management**

- Unique design creates increased airflow for improved thermal management
- Physical separation of electronics for increased system reliability
- Perimeter band adds ruggedness and channels heat through fins with laminar flow principles



- Direct heat transfer from power supply to external case for optimal performance
- 3 x 3/4" NPT entries
- IP66/67 rated
- IP68 variant\*

\* fully sealed with an optically clear encapsulant and not field serviceable



- Copper free high pressure die-cast aluminum case
- Marine grade aluminum alloy housing with a triple layer powdercoated finish for optimized corrosion resistance.
- Thermal separation of LED and power supply increases maximum ambient temperature range

#### **Light Engine**

- Metal core printed circuit board (MCPCB)
- Modular Optics



- Proven reliability
- High efficiency
- Superior CRI
- Several CCT options




- Built-in 6kV surge suppression
- THD value below 12%
- 0-10 V Dimmable
- Field replaceable















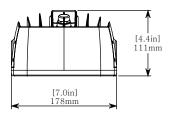
#### MODEL SELECTOR Example: JR4-50-GWC-GY-GN-AC

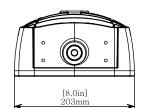
Model	Colour	Optic	Finish	Location	Power
-	-	-	-	-	
JR2 JR4	<b>50</b> - 5,000K, 70CRI	<ul> <li>GWC - Wide Beam with Clear Glass Lens</li> <li>GT1 - Type 1 Beam Profile with Clear Glass Lens</li> <li>GT2 - Type 2 Beam Profile with Clear Glass Lens</li> <li>GT3 - Type 3 Beam Profile with Clear Glass Lens</li> </ul>	<b>GY</b> - Grey	<b>GN</b> - General Location	<b>AC</b> - 120-277VAC <b>HV</b> - 347VAC
	Additional options available. Please refer to spec sheet.	Additional options available. Please refer to spec sheet.	Custom finishes available. Please contact for details.		

### **MOUNTING OPTIONS** (Order Separately)

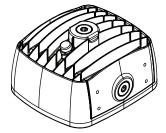
ACCES	SORY	FINISH
	-	
JR-SM	- Surface/Suspended Mount	<b>GY</b> - Grey
JR-PM	- Pole Mount	
JR-WM2	- Wall Mount 2	
JR-HK	- Pendant Hook Mount	
JR-SFY	- Slip Fitter Yoke Mount	
JR-YM	- Yoke Mount	
JR-YK	- High Vibration Yoke Mount	Custom finishes available.
JR-CC	- Conduit Rotation Lock Mount	Please contact for details.

### **DIMENSIONS**

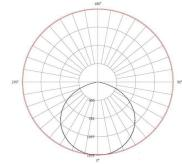


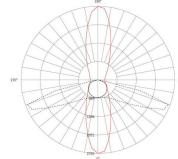


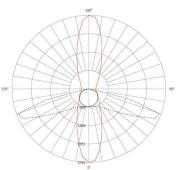


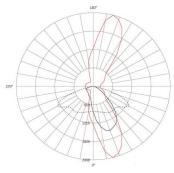


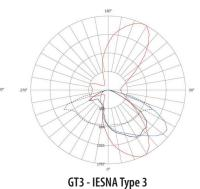
#### **OPTIC OPTIONS**











GWC - Wide Beam*
------------------

LUMEN OUTPUT (50)			
JR2	2,874		
JR4	5,227		

GT1 - IESNA Type 1

dir iesimiyae i			
LUMEN OUTPUT (50)			
JR2	2,033		
JR4	3,609		

GT2 - IESNA Type 2

LUMEN OUTPUT (50)		
JR2	2,084	
JR4	3,700	

**LUMEN OUTPUT (50)** JR4

Standard offering above, alternate optical profiles available upon request. Contact Nemalux Sales representative for further details. Minimum order quantities, additional costs and lead times may be applicable. \*IP68 encapsulated variant only

----- Vertical Plane 0-180° ---- Vertical Plane 90-270°

---- Max Horizontal Plane

2,091

3,613

#### To inquire about products, discuss your needs or get a

no-obligation lighting layout from our experts, please contact us.

## 1-877-636-2589 | info@nemalux.com

#### **MOUNTS**



JR-SFY SLIP FITTER YOKE MOUNT



JR-HK HOOK PENDANT MOUNT



JR-PM **POLE MOUNT** 



JR-SM SURFACE MOUNT



JR-WM2 WALL MOUNT 2



JR-CM **CONDUIT MOUNT** 



JR-YK HIGH VIBRATION YOKE MOUNT



JR-YM YOKE MOUNT

Copyright© 2024 Nemalux LED Lighting, Rev. A7 Due to constant product development, details in this brochure are subject to change at any time. Contact us for the latest information.